JUVENILE SUPERVISION INFORMATION MONTHS OF OCTOBER, NOVEMBER, AND DECEMBER 2022 (Compared to Prior Year)

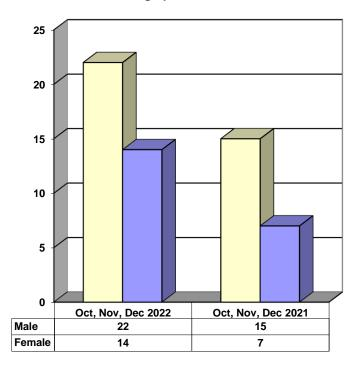
Juvenile Delinquency Petitions Filed

49.5 49.5 48.5 48.5 47.5 46.5 46.5 46.5 Oct, Nov, Dec 2022 Oct, Nov, Dec 2021

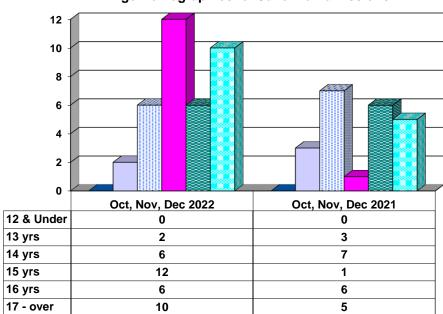
50

47

Gender Demographics for Juvenile Admissions

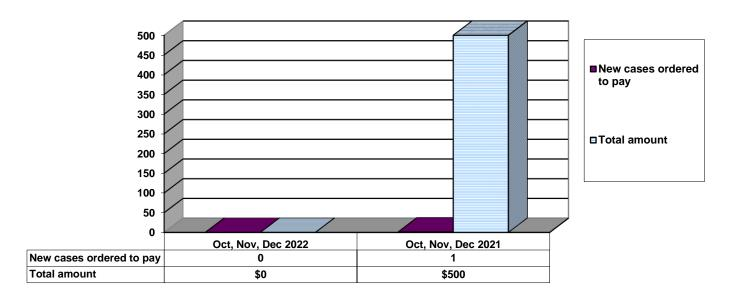


Age Demographics for Juvenile Admissions

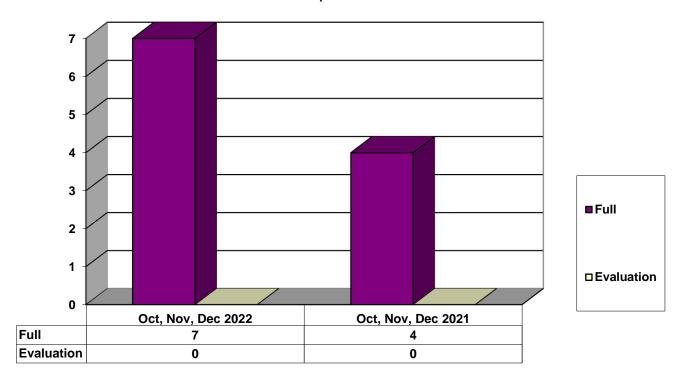


■12	& Under	□13 yrs	■14 yrs	■15 yrs	■16 yrs	□17 - over
-----	---------	---------	----------------	---------	---------	------------

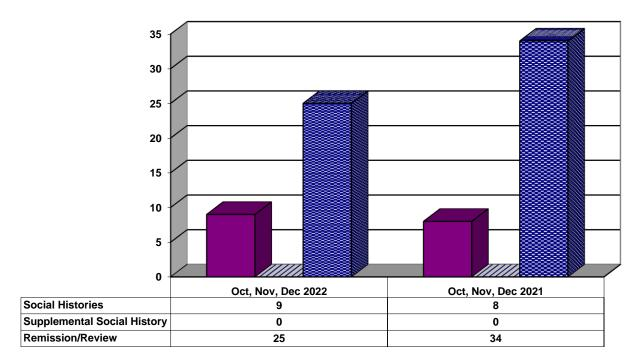
Restitution Ordered in New Juvenile Cases



Commitments to Illinois Department of Juvenile Justice

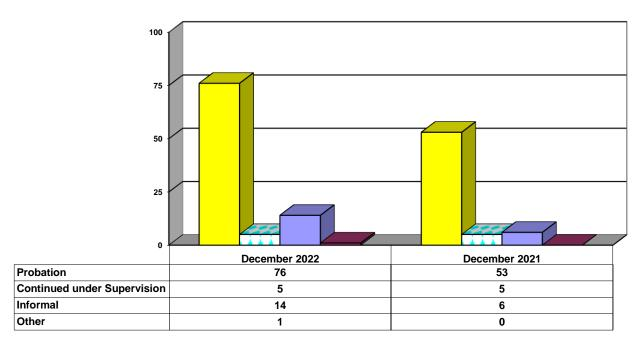


Investigations Completed by Juvenile Division



■Social Histories Supplemental Social History Remission/Review	
--	--

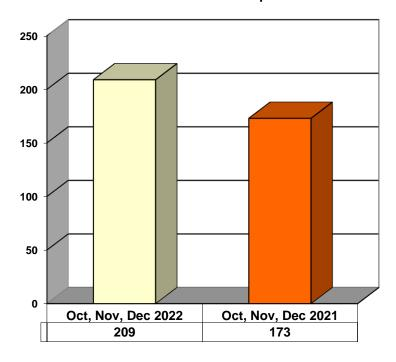
Juvenile Caseload at End of Reporting Periods



□Probation □Continued under Supervision	□Informal	Other	
---	-----------	-------	--

ADULT SUPERVISION INFORMATION MONTHS OF OCTOBER, NOVEMBER, AND DECEMBER 2022 (Compared to Prior Year)

Adult Intakes Completed



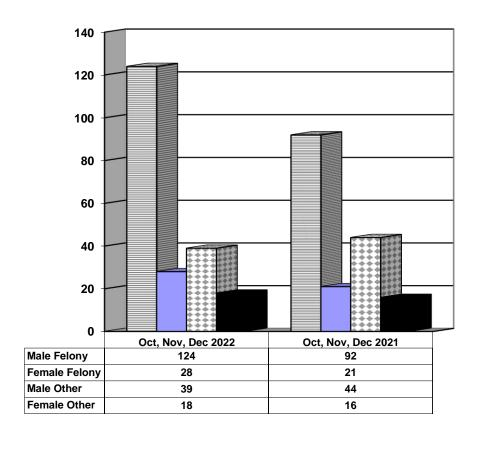
Gender Demographics for Adult Intakes

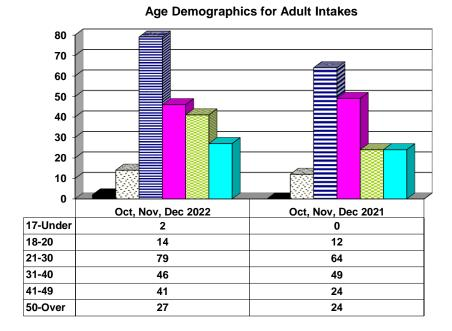
■Male Felony

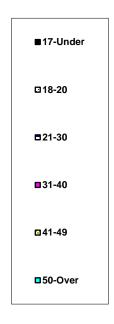
□Female Felony

■ Male Other

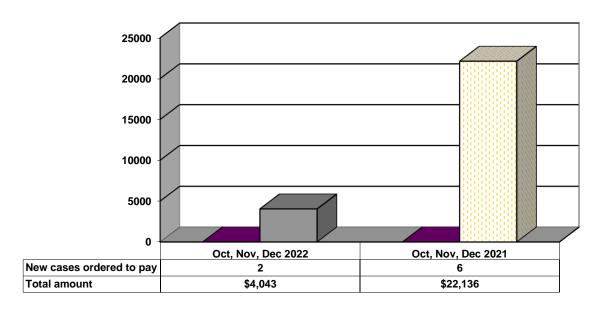
■Female Other



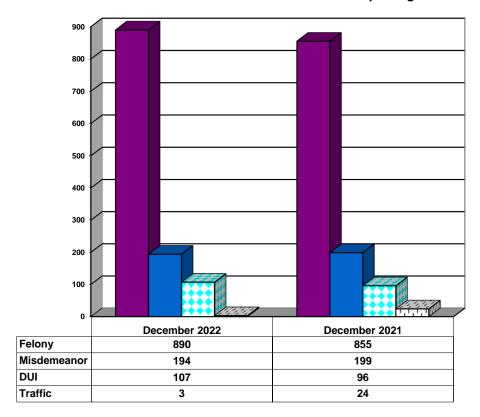


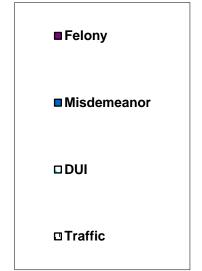


Restitution Ordered in New Adult Cases

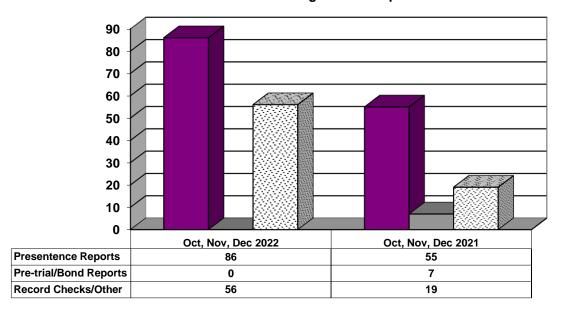


Breakdown of Adult Caseload at End of Reporting Periods





Adult Investigations Completed





Commitments to Illinois Department of Corrections

